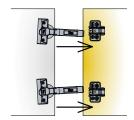


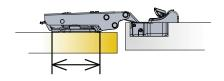


· Easy and quick assembly and disassembly



# **Highly tolerant**

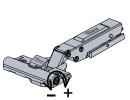
- · Efficient performance in edge value of tolerances
- · Reliable door closing in case of accidental misalignment
- · ConfidentClose assured

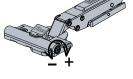


# **Rigidity**

- · Rigid hinge-to-plate attachment assures door stability
- · Tight hinge-to-plate joint improves hinge stability and reduces door sag
- · Smooth performance







# Adjustable damping

- · Consistent performance on doors of different dimensions and weights
- · Intuitive adjustment



# **Titus Damper Inside**

- · Titus proprietary multi-purpose damping technology
- · Reliable and consistent life-long damping



# **Proven Glissando concept**

- · Damper is positioned transversal on the hinge cup
- · Reliable performance